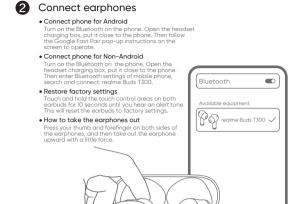


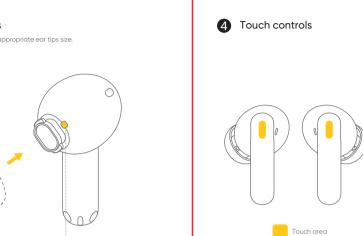
User Guide

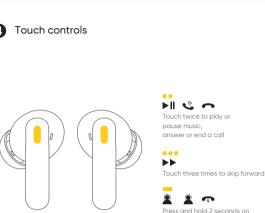













either side to switch noise control modes.

decline an incoming call



6 Overview and packing list III ≥ ≥ 20% The green light stays on for 3s < 20% The red light stays on for 3s</p> Ear tips (M installed by default) x 6 Type-C charging cable

Dare to Leap.



# 7 Basic Parameters

Product name	realme Buds T300
Product model	RMA2302
Bluetooth version	Bluetooth 5.3
Bluetooth protocol	HFP/A2DP/AVRCP
Bluetooth code	SBC , AAC
Charging interface	Type-C
music battery life (normal mode)	About 10h (earbuds) About 40h (use with charging case)
Machine charging time	About 2h
Bluetooth communication distance	≤10m
Working frequency	2402~2480 MHz
Max power rate	< 15dBm

### 

- 1. Don't place the product into a liquid environment or avoid the product exposed to high
- 2. Avoid extrusion to avert the damage to the product.
- keep it dry if stored for a long time. 4. Avoid touching the strong magnet to prevent the magnetic headset from being
- demagnetized.
- 5. Avoid the dusty, wet and dirty environment where the electronic circuit of the equipment may be damaged if being used.
- 6. Don't use the equipment at the moment of thunderstorm because the thunderstorm may incur equipment fault or shock hazard.
- 7. Don't use the equipment when riding a motorcycle or a bicycle, driving a car or crossing the road to ensure your safety.
- 8. Keep the equipment out of reach of children or pets to avert the damage.
- 9. Don't wash the equipment with chemical, cleanser or strong detergent.

△ Don't listen to the voice under high sound pressure and high volume for a long time to prevent the possible hearing impairment when the headset is used.

#### Battery warning

- The built-in lithium battery of the product is forbidden to be disassembled, impacted, extruded or put into fire.
- The battery under the very low air pressure may result in explosion or flammable liquid or 3. Don't attempt to dismantle the product. Put the product in a cool and dry place to gas leakage. Avoid the battery in a high-temperature environment or being exposed to strong sunlight to avert explosion.
  - Don't use the battery continuously in case of serious ballooning.
  - The battery shall be handled pursuant to the local regulations and shall not be disposed as household garbage.
  - Don't try to repair, remove or refit the battery. The explosion may happen if the battery is replaced by the one subject to incorrect model.
  - Don't compress or puncture the battery with hard object. The battery leakage, overheating or outbreak of a fire may occur if the battery is destroyed.

#### Temperature Description

1. This product contains a battery. If it is not used for a long time, please store it in the environment of 0°C-35°C, and charge the product at least every 3 months to prevent the battery performance from deteriorating.

2. Please use the earphones or charge it in a normal environment (ambient temperature  $0^{\circ}\text{C}-45^{\circ}\text{C}$ , humidity 45%-85%). The earphones can be charged quickly at  $15^{\circ}\text{C}-35^{\circ}\text{C}$ . If the product temperature is not within the safe temperature range, it may cause damage to the earphones and battery performance.

#### Recycling Initiative

At realme we understand that our responsibility doesn't end at selling you our products. realme has been working in the area of safe disposal of electronic waste. Since mobiles, tablets and other electronic items are made of hazardous constituents. Under the Guidelines of Ministry of Environment, Forest and Climate Change, Government of India, E-waste (Management) Rule, 2016 and Amendment E-waste Rule 2018.

realme will seek shared responsibility and cooperation from customers in reducing the environmental impact of their products, realme will comply with all the applicable laws related to E-waste management.

For more information on safe disposal, recycling and you may log on to https://www.realme.com/in/legal/e-waste-management or write an email to service@realme.com or contact our Toll Free No. 1800-102-2777

## Disposal and Recycling Information



This symbol (with or without a solid bar) on the device, batteries (included), and / or the packaging, indicates that the device and its electrical accessories (for example, a headset, adapter or cable) and batteries should not be disposed of as household garbage.

Thank you for purchasing realme products. If any manufacturing defect problems occur within 12 months from the date of purchase, user can enjoy our company's warranty service.

#### Matters Needing Attention:

- 1. When you buy the product, the sales unit will issue a valid proof of purchase.
- 2. The warranty card and the proof of purchase should be kept by the user properly, and it will not be replaced if lost.
- 3. If the product fails due to non-human factors, the user can present the warranty card and proof of purchase to the realme customer service center for free maintenance during the warranty period.

#### Non-warranty situation:

This warranty does not cover the following cases:

- 1. Out of warranty period.
- 2. Damage caused by use not in accordance with the instructions.
- 3. Damage caused by man-made causes.
- 4. Failure caused by unauthorized disassembly, maintenance, or modification of the product. 5. Damage caused by force majeure factors (such as floods, earthquakes, lightning, etc.).
- 6. There is no warranty card, invoice, or warranty card that does not match the invoice information.
- 7. The product wears naturally.
- 8. Other failures and damages that are not caused by the quality of the product itself. Website: www.realme.com

## Warranty Card (Stub Copy)

Dear user, thank you for using the product of our company. Please read and keep properly the warranty card after purchasing the product so that we can provide better services to you.

## User Information

User's name \_\_\_\_\_ Phone Number

## Product Information

Product Model \_\_\_\_\_ Product Serial Number \_\_\_\_\_

#### Sales Information

Invoice Number Sales Unit \_\_\_\_\_ Phone Number \_\_\_\_\_ Address \_\_\_\_\_

## Warranty Card (Customer Copy)

Dear user, thank you for using the product of our company. Please read and keep properly the warranty card after purchasing the product so that we can provide better services to you.

## User Information

Phone Number

## Product Information

Product Model \_\_\_\_\_ Product Serial Number \_\_\_\_

#### Sales Information

Invoice Number Phone Number \_\_\_\_

